

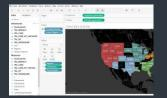
### **Rich Data**

With over 400 available data elements, the WebOps Analytics platform provides previously unimaginable insight to the business.




# Analysis


Trend analysis, stock level alerting and inventory optimization are just a few of the features our customers are using to change the way they do business.



# **Ease of Use** Easy to use "drag and drop" graphical display generating actionable business intelligence has never been easier.

#### Expiration Dashboard





Medical Device suppliers and their customers are finding it increasingly difficult to keep up with the demands of doing more with less when it comes to inventory in the field. Historically, inventory grew along with the number of surgeries. This resulted in higher consignment levels, lower inventory turns and more scrapped products due to expiration.

Increasing focus on cost creates growing pressure to reduce field inventory while expectations for standards of care and the need for implant options in the OR remain as high as ever.

What tools can suppliers and providers use to provide world class service to the patient with less inventory? <u>Actionable Data</u>

<u>WebOps Analytics</u> is a highly customizable and feature rich platform created to help medical device manufacturers and their customers streamline inventory and operations, ultimately increasing sales with less working capital tied up in inventory.

This <u>Best in Class</u> data analysis tool coupled with rich data changes the way WebOps customers view their world.

#### Highlights:

**Advanced Analytics** 

for

**Medical Device Logistics** 

- Inventory Optimization by item, kit, set at every location
- **Demand Planning** visuals to ensure needed inventory will be available at time of surgery
- Expiration Reduction through optimal placement of aging product with most likely provider
- Par Level Management by comparing on-hand vs historical demand at the SKU level
- **Dwell Time and Utilization** scorecards at the hospital, physician and vendor rep level
- Physician Preference Card created and updated on-the-fly

Inventory Dashboard

Asphoric Lons % On Hand by Product Type On Hand by Product Type On Hand lowentary By Account On Hand Inventory By SU Statistics 

With a library of over 50 preconfigured views and dashboards as well as the ability to create custom reports, WebOps Analytics provides actionable reports to the manufacturer, field sales force and the provider.

Contact WebOps today to take control of your consignment inventory and ordering process.

1455 Old Alabama Road, East | Suite 115 | Roswell | Georgia | 30076 Sales 404.974.2132 | sales@webops.com | www.WebOps.com